# R 972 Litronic

# LIEBHERR

**Crawler excavator** 

Generation 5.2

Engine 330 kW / 449 HP Stage IIIA (compliant) **Operating weight** Backhoe: 68,450–76,500 kg Shovel: 69,950–70,650 kg

LIEBHERR

**Bucket capacity** Backhoe: 3.00–5.50 m<sup>3</sup> Shovel: 3.50–5.00 m<sup>3</sup>

# Experience progress: R 972

LIEBHERR

## Equipment -

- Wide choice of backhoe front boom and stick configurations
- Welded structure with cast steel components for improved stress-resistance and longer service life
- Safety check valves to prevent boom and stick cylinder pipes from bursting, with integrated regeneration system for lower fuel consumption

### **Buckets**

2

- Different levels of protection to suit different areas of application:
  - Standard for loose, non-abrasive materials
  - HD for hard-to-break, moderately abrasive materials
  - HDV for highly abrasive materials
- Different blade designs:
  - straight (for earth-moving and grading)
  - semi-delta (for hard-to-break, hard-to-extract materials)
  - delta (for compacted or slightly cracked materials)



### **New functions / options**

- Liebherr Power Efficiency Engine Control
- Up to 10% lower fuel consumption - Bucket Fill Assist
- Automatic bucket-filling cycle for increased productivity
- Modetronic
   Customisable operating modes for optimum adjustment of work cycles to each type of application

# Comfort

972

- Quiet, comfortable cab, the largest and most spacious in its category
- Seat with heater and pneumatic multi-directional shock absorption (air conditioning optional)
- High-resolution 9" color touchscreen

### Undercarriage

- Welded undercarriage with rigid X profile for increased robustness
- Chamfered rack pads with double grouser for more manoeuvrability on difficult terrain
- Moulded two-tooth sprocket for longer service life
- Track rollers on double bearings for increased reliability and durability over time
- Stronger travel motor housing protection for improved resistance to wear and tear from hard, abrasive rocks

# Experience progress: R 972 Shovel

### Safety

- Completely unobstructed panoramic view, plus rear-view and side-view monitoring cameras for increased safety
- Retractable console for safe and easy access to the cab
- Impact-resistant windscreen and roof glass panel
- Cab riser for the best possible view of the loading area (optional)

### Equipment

- Shovel attachment with parallel drivetrain for powerful, even penetration
- Bucket cylinders located under the equipment for better protection
- Optional cylinder guards

### **Buckets**

Different bucket designs:

- Design I: Non-abrasive materials such as limestone without flint inclusions
- Design II: Pre-mined material or easily loosened rocks (DIN 18300 classes 3 to 4)
- Design III: Very abrasive materials such as rocks with high silica content, sandstone, granite etc.
- Front shovel with semi-automatic flap closure, ideally shaped for optimum material penetration and high filling rate



### Cab

- 800 mm cab riser for better view
- Optional FOPS and FGPS guards for complete safety when working
- Quiet, comfortable cab

### Maintenance

- Access platform for engine and hydraulic control block compartments to enable safe, ergonomic maintenance work
- Left and right catwalks as standard; wide catwalks with hand rail optional
- Automatic central lubrication system as standard
- Shut-off valve on hydraulic tank outlet as standard

# **Technical data**

### 🛱 Engine

Rating per ISO 9249	330 kW (449 HP) at 1,800 RPM					
Torque	2,750 Nm at 1,100 RPM					
Model	Liebherr D9508 A7					
Туре	8 cylinder V engine					
Bore	128mm					
Stroke	157 mm					
Displacement	16.16l					
Engine operation	4-stroke diesel					
	Common-Rail					
Exhaust gas treatment	Engine Stage IIIA: with EGR					
Cooling system	Water-cooled and integrated motor oil cooler, after-					
	cooled and fuel cooled					
Air cleaner	Dry-type air cleaner with pre-cleaner, primary and safety					
	elements					
Fuel tank	1,140l					
Electrical system						
Voltage	24V					
Batteries	2 x 180 Ah / 12 V					
Starter	24V/7.8kW					
Alternator	Three-phase current 28V/140A					
Engine idling	Sensor controlled					
Motor management	Connection to the integrated excavator system con- trolling via CAN-BUS to the economical utilisation of the service that is available					

### Hydraulic system

Hydraulic pumps					
For equipment and travel drive	Two Liebherr variable displacement, swashplate pumps				
Max. flow	2 x 410l/min.				
Max. pressure	350 bar				
For swing drive	Reversible, variable displacement, swashplate pump, closed-loop circuit				
Max. flow	245 l/min.				
Max. pressure	370 bar				
Pump regulation	Electro-hydraulic with electronic engine speed sensing regulation, minimum flow adjustment, flow compensa- tion, high flow				
Hydraulic tank	4351				
Hydraulic system	9201				
Filtration	2 full flow filters in return line with integrated fine filter area (5 $\mu\text{m})$				
Cooling system	Compact cooler for water cooler, after-cooler, fuel cooler and transmission pump oil, sandwiched with cooler for oil and condenser of air-conditioning with hydrostatically controlled fan drives				
MODE selection	Adjustment of engine and hydraulic performance via a mode pre-selector to match application, e.g. for espe- cially economical and environmentally friendly operation or for maximum digging performance and heavy-duty jobs				
RPM adjustment	Stepless adjustment of engine output via RPM at each selected mode				
Tool Control	20 pre-adjustable pump flows and pressures for add-on attachments				

# Hydraulic controls

Power distribution	Via control valves in single block with integrated safety valves			
Flow summation	To boom and stick			
Closed-loop circuit	For uppercarriage swing drive			
Servo circuit	Electro-hydraulic control			
Equipment and swing	Proportional via joystick levers			
Travel	<ul> <li>Proportional control via foot pedals or removable levers</li> <li>Speed pre-selection</li> </ul>			
Additional functions	Proportional regulation via foot pedals or mini-joystick			

$\sim$		
Ú	Swing	drive

Drive	Liebherr swashplate motor with integrated brake valve
Transmission	Liebherr compact planetary reduction gears
Swing ring	Liebherr, sealed race ball bearing swing ring, internal teeth
Swing speed	0-5.6 RPM stepless
Swing torque	233 kNm
Holding brake	Wet multi-disc (spring applied, pressure released)

🖅 Cab	
Cab	LED work headlights integrated in the ceiling, a door with a sliding window (can be opened on both sides), large storing box and several stowing possibilities, shock- absorbing suspension, sound damping insulating, tinted laminated safety glass, separate window shades for the sunroof window and windscreen, cigarette lighter and 12V plug, storage bins, lunchbox, cup holder
Operator's seat	Liebherr-Comfort seat, airsprung with automatic weight adjustment, vertical and longitudinal seat damping including consoles and joysticks. Seat and armrests adjustable separately and in combination (adjustable in length, height and inclination), seat heating as standard
Arm consoles	Oscillating consoles with seat, tiltable console left
Operation and displays	Large high-resolution operating unit, intuitive, colour display with touchscreen, video-compatible, numerous setting, control and monitoring options, e.g. air condi- tioning control, fuel consumption, machine and attach- ment parameters
Air-conditioning	Automatic air-conditioning, recirculated air function, fast de-icing and demisting at the press of a button, air vents can be operated via a menu. Recirculated air and fresh air filters can be easily replaced and are accessible from the outside. Heating-cooling unit, designed for extreme outside temperatures, sensors for solar radiation, inside and outside temperatures
Noise emission	•
ISO 6396	80 dB(A) = L <sub>pA</sub> (inside cab)
2000/14/EC	109 dB(A) = L <sub>WA</sub> (surround noise)

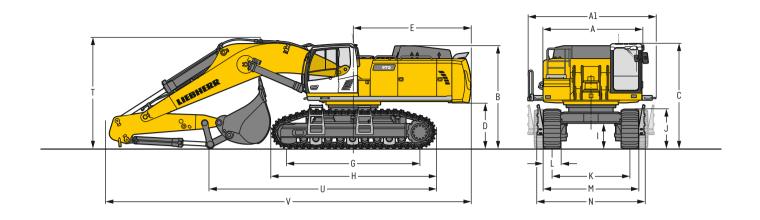
#### 画 Undercarriage

Versions				
HD	Gauge 3,300 mm			
LC-V	Gauge 3,390 mm			
Drive	Liebherr swashplate motor with brake valves on both sides			
Transmission	Liebherr compact planetary reduction gear			
Maximum travel speed	4.1 km/h			
	3.6 km/h (with drawbar pull increase)			
Drawbar pull on crawler	441 kN			
	505 kN (with drawbar pull increase)			
Track components	D8K, maintenance-free			
Track rollers / Carrier rollers	9/2 (HD)			
	9/3 (LC-V)			
Tracks	Sealed and greased			
Track pads	Double grouser			
Holding brake	Wet multi-disc (spring applied, pressure released)			
Brake valves	Outside the travel motor			
Lashing eyes	Integrated			

J. Equipment

Туре	Combination of resistant steel plates and cast steel components
Hydraulic cylinders	Liebherr cylinders with seal and guidance systems
Bearings	Sealed, low maintenance
Lubrication	Automatic central lubrication system (except link and tilt geometry)
Hydraulic connections	Pipes and hoses equipped with SAE split-flange connec- tions
Buckets	Standard equipped with Liebherr tooth system





		HD			mm	LC-V		mm
Α	Uppercarriage width				3,515			3,515
A1	Uppercarriage width with catwalks				4,495			4,495
В	Uppercarriage height				3,450			3,600
С	Cab height				3,530			3,680
D	Counterweight ground clearance				1,445			1,595
Ε	Rear-end length				4,135			4,135
G	Wheelbase				4,575			4,690
н	Undercarriage length				5,695			5,780
1	Undercarriage ground clearance				610			895
J	Track height				1,315			1,390
K	Track gauge				3,300			2,730/3,390 <sup>2)</sup>
L	Track pad width		500	600	750	500	600	750
Μ	Width over tracks		3,920	3,920	4,050	3,360 / 4,020 <sup>2</sup> )	3,360 / 4,0202)	3,480 / 4,1402)
Ν	Width over steps		4,3301)	4,3301)	4,3301)	3,9401)/4,6001)2)	3,9401)/4,6001)2)	3,9401)/4,6001)2)

width with removable steps
 work position

		Stick length	Mono boom 7.00 m direct mounting	
		m	HD mi	n LC-V
т	Boom height	2.60	3,900	3,900
	Boolin neight	3.00	4,000	4,000
			,	1
U	Length on ground	2.60	8,000	7,950
		3.00	6,150	7,600
٧	Overall length	2.60	12,850	12,850
	-	3.00	12,750	12,750
	Bucket		4.00	m <sup>3</sup>

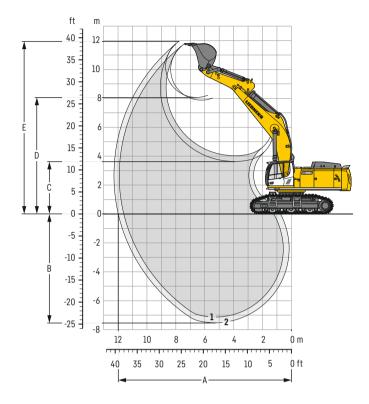
# **Transport dimensions**

#### removable elements disassembled

Transport width		Mono boom 7.00 m mm 4,495
	Stick m	mm
Transport length	2.60	12,850
	3.00	12,750
Transport height	2.60	3,900
	3.00	4,000
Bucket		4.00 m <sup>3</sup>

# **Backhoe bucket**

#### with mono boom 7.00 m



#### **Digging envelope**

without quick coupler		1	2
Stick length	m	2.60	3.00
A Max. reach at ground level	m	11.60	11.95
B Max. digging depth	m	7.15	7.55
C Min. dumping height	m	4.05	3.65
D Max. dumping height	m	7.85	8.05
E Max. cutting height	m	11.75	11.95

#### Forces

without quick coupler		1	2
Stick digging force (ISO 6015)	kN	308	282
Bucket digging force (ISO 6015)	kN	354	354
Stick digging force (SAE J1179)	kN	289	266
Bucket digging force (SAE J1179)	kN	306	306

#### Operating weight and ground pressure

The operating weight includes the basic machine with counterweight 11.0 t, mono boom 7.00 m, stick 2.60 m and HD bucket 4.00 m  $^3$  (4,500 kg).

Undercarriage			HD	
Pad width	mm	500	600	750
Weight	kg	68,450	69,150	70,150
Ground pressure	kg/cm <sup>2</sup>	1.38	1.16	0.94
Undercarriage			LC-V	
Pad width	mm	500	600	750
Weight	kg	71,200	71,900	73,000
Ground pressure	kg/cm <sup>2</sup>	1.41	1.18	0.96

The operating weight includes the basic machine with counterweight 14.5 t, mono boom 7.00 m, stick 2.60 m and HD bucket 4.00 m  $^3$  (4,500 kg).

Undercarriage Pad width mm 500	HD 600	
Pad width mm 500	400	
	000	750
Weight kg 71,950	72,650	73,650
Ground pressure kg/cm <sup>2</sup> 1.45	1.23	1.01
Undercarriage	LC-V	
Pad width mm 500	600	750
Weight kg 74,700	75,400	76,500
Ground pressure kg/cm <sup>2</sup> 1.48	1.25	1.03

#### Buckets Machine stability per ISO 10567\* (75% of tipping capacity)

	Duckets Machine stability per 150 10507 (75 % of upping capacity)							
	Cutting width	Capacity ISO 7451	Weight	HD undercar (with track pads		LC-V undercarriage (with track pads 600mm) Stick length (m)		
	ig E	S	Vei	Stick lengtl	(m)			
	mm	m <sup>3</sup>	kg	2.60	3.00	2.60	3.00	
_		III°	ĸy	2.00	5.00	2.00	5.00	
wi	th count	orwoiat	+ 11 0+					
WI		-		•	•		•	
	1,950	3.00 3.50		<b>A</b>	▲	▲		
-	2,150		3,350	<b>▲</b>	<b>▲</b>		<b>▲</b>	
STD <sup>11</sup>	1,950	4.00	3,600	<u> </u>	<b>A</b>		<b>A</b>	
s	-,	4.50	3,800			<u> </u>		
	2,250		3,950	<u> </u>	-		-	
	2,450	5.50	4,200		Δ		Δ	
	2,000		3,900	▲	<b>A</b>	<b>A</b>	▲	
5	2,200	3.50	4,300	▲		<b>A</b>	<b>A</b>	
	2,000	4.00	4,500	<b>A</b>	•	<b>A</b>	•	
	2,200	4.50	4,850			▲		
	2,300	5.00	5,050		Δ		Δ	
	2,000	3.00	4,350	<b>A</b>	<b>A</b>	<b>A</b>	<b>A</b>	
3]	2,200	3.50	4,750	<b>A</b>	<b>A</b>	<b>A</b>	<b>A</b>	
EV0H	2,000	4.00	5,000	<b>A</b>	<b>A</b>	<b>A</b>		
-	2,200	4.50	5,350	<b>A</b>				
	2,300	5.00	5,600		Δ	<b>A</b>	Δ	
	th count							
	1,950			<b>A</b>	<b>A</b>	<b>A</b>	<b>A</b>	
	2,150		3,350	<b>A</b>	<b>A</b>	<b>A</b>	<b>A</b>	
STD1)	1,950	4.00	3,600	<b>A</b>	<b>A</b>	<b>A</b>	<b>A</b>	
ST	2,150	4.50	3,800			<b>A</b>		
	2,250	5.00	3,950	<b>A</b>		<b>A</b>		
	2,450	5.50	4,200		Δ		Δ	
	2,000	3.00	3,900	<b>A</b>	<b>A</b>	<b>A</b>	<b>A</b>	
_	2,200	3.50	4,300	<b>A</b>	<b>A</b>	<b>A</b>		
HD <sup>2]</sup>	2,000	4.00	4,500	<b>A</b>	•	<b>A</b>		
-	2,200	4.50	4,850	<b>A</b>		<b>A</b>		
	2,300	5.00	5,050	<b>A</b>	Δ	<b>A</b>	Δ	
_	2,000	3.00	4,350	<b>A</b>	<b>A</b>		<b>A</b>	
	2,200	3.50	4,750	<b>A</b>	<b>A</b>		<b>A</b>	
EV0H	2,000	4.00	5,000	<b>A</b>				
Ŧ	2,200	4.50	5,350					
	2,300	5.00	5,600		Δ		Δ	
	.,0		.,0					

Indicated loads are based on ISO 10567, at maximum reach, and may be swung 360° on firm and even ground
 <sup>1)</sup> Standard bucket with Liebherr teeth Z 70
 <sup>2)</sup> HD bucket with Liebherr teeth Z 90

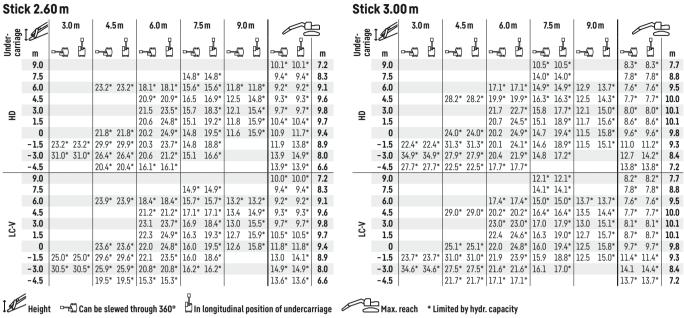
<sup>3)</sup> HDV bucket with Liebherr teeth Z 90

Other buckets available upon request

Max. material weight  $\blacktriangle$  =  $\leq 2.0 \text{ t/m}^3$ ,  $\blacksquare$  =  $\leq 1.8 \text{ t/m}^3$ ,  $\blacktriangle$  =  $\leq 1.65 \text{ t/m}^3$ ,  $\blacksquare$  =  $\leq 1.5 \text{ t/m}^3$ ,  $\triangle$  =  $\leq 1.2 \text{ t/m}^3$ 

# **Lift capacities**

#### with mono boom 7.00 m, counterweight 11.0 t and track pads 600 mm



Max. reach \* Limited by hydr. capacity


The load values are quoted in tons (t) at stick end (without bucket), and may be swung 360° on firm and even ground. Adjacent values are valid for the undercarriage when in the longitudinal position. Capacities are valid for 600 mm wide track pads. Indicated loads are based on ISO 10567 standard and do not exceed 75% of tipping or 87% of hydraulic capacity (indicated via \*). Without bucket cylinder, link and lever the lift capacities will increase by 1,150 kg. Lifting capacity of the excavator is limited by machine stability and hydraulic capacity.

According to European Standard, EN 474-5: In the European Union excavators have to be equipped with an overload warning device, a load diagram and automatic safety check valves on hoist cylinders and stick cylinder(s), when they are used for lifting operations which require the use of lifting accessories.

Determine maximum load lift from load lift chart displayed in the operator's cab or from load lift chart detailed in the operator's manual supplied with the machine.

# **Lift capacities**

#### with mono boom 7.00 m, counterweight 14.5 t and track pads 600 mm



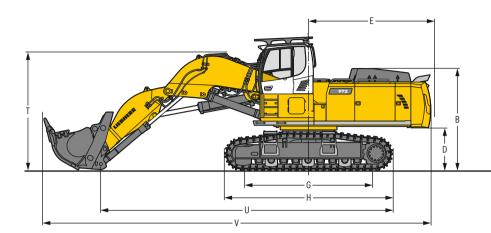
Max. reach \* Limited by hydr. capacity

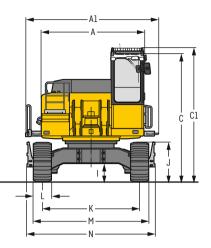
The load values are quoted in tons (t) at stick end (without bucket), and may be swung 360° on firm and even ground. Adjacent values are valid for the undercarriage when in the longitudinal position. Capacities are valid for 600 mm wide track pads. Indicated loads are based on ISO 10567 standard and do not exceed 75% of tipping or 87% of hydraulic capacity (indicated via \*). Without bucket cylinder, link and lever the lift capacities will increase by 1,150 kg. Lifting capacity of the excavator is limited by machine stability and hydraulic capacity.

According to European Standard, EN 474-5: In the European Union excavators have to be equipped with an overload warning device, a load diagram and automatic safety check valves on hoist cylinders and stick cylinder(s), when they are used for lifting operations which require the use of lifting accessories.

Determine maximum load lift from load lift chart displayed in the operator's cab or from load lift chart detailed in the operator's manual supplied with the machine.

# **Dimensions front shovel**





		HD	mm
Α	Uppercarriage width		3,515
A1	Uppercarriage width with catwalks		4,495
В	Uppercarriage height		3,450
С	Cab height		4,330
C1	Cab height with FOPS top guard		4,525
D	Counterweight ground clearance		1,445
Ε	Rear-end length		4,135
G	Wheelbase		4,575
Η	Undercarriage length		5,695

		HD		mm
1	Undercarriage ground clearance			610
J	Track height			1,315
K	Track gauge			3,300
L	Track pad width	500	600	750
Μ	Width over tracks	3,920	3,920	4,050
Ν	Width over steps	4,3301)	4,3301)	4,3301)
Т	Boom height			4,000
U	Length on ground			9,900
۷	Overall length			13,200

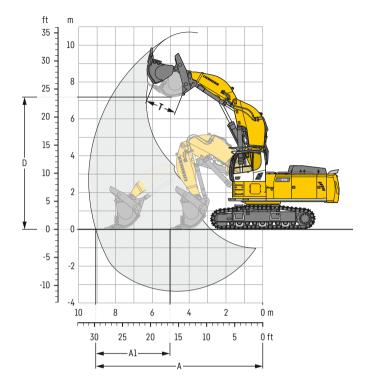
<sup>1)</sup> width with removable steps

# **Transport dimensions**

#### removable elements disassembled

	Shovel equipment mm
Transport width	4,495
Transport length	13,200
Transport height	4,525
Shovel	4 00 m <sup>3</sup>

# **Front shovel**



#### Digging envelope

A Max. reach at ground level	<b>m</b> 9.10
A1 Max. crowd length	<b>m</b> 3.60
D Max. dumping height	<b>m</b> 7.15
T Bucket opening width	<b>mm</b> 1,650

#### Forces

Max. crowd force	kN	500
Max. crowd force at ground level	kN	410
Max. breakout force	kN	370

#### Operating weight and ground pressure

The operating weight includes the basic machine with cab elevation 800 mm, shovel equipment and front shovel  $4.00\,m^3$  (7,000 kg), level II.

Undercarriage		H	D
Pad width	mm	500	600
Weight	kg	69,950	70,650
Ground pressure	kg/cm <sup>2</sup>	1.41	1.18


#### **Front shovels**

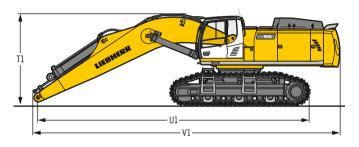
				HD undercarriage		
Cutting width	Capacity ISO 7451	Weight	Wear kit level	Shovel equipment		
mm	m <sup>3</sup>	kg				
2,350	3.50	6,600	11			
2,350	3.50	7,350	111	▲ · · · · · · · · · · · · · · · · · · ·		
2,600	4.00	6,500	1			
2,600	4.00	7,000	11			
2,600	4.00	7,900				
2,600	4.50	6,700	1	A		
2,600	4.50	7,200	11			
2,600	4.50	7,800	111			
2,600	5.00	6,800	1			
2,600	5.00	7,500		Δ		

Level I: For non-abrasive materials, such as limestone without flint inclusion, shot material or easily breakable rock, i.e., deteriorated rock, soft limestone, shale, etc. Level II: For pre-blasted heavy rock, or deteriorated, cracked material (classification 3 to 4, according to DIN 18300) Level III: For highly-abrasive materials such as rock with a high silica content, sandstone etc.

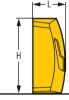
Max. material weight  $\blacktriangle$  =  $\leq 2.0 \text{ t/m}^3$ ,  $\blacksquare$  =  $\leq 1.8 \text{ t/m}^3$ ,  $\blacktriangle$  =  $\leq 1.65 \text{ t/m}^3$ ,  $\blacksquare$  =  $\leq 1.5 \text{ t/m}^3$ ,  $\triangle$  =  $\leq 1.2 \text{ t/m}^3$ 

# **Dimensions and weights**

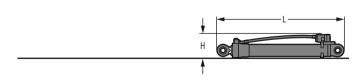












#### **Basic machine**

Track pads	mm	500	600	750
Weight with backhoe equipment and HD undercarriage without counterweight	ka	40,750	41 450	<i>(</i> 2 /00
Weight with shovel equipment	ĸy	40,750	41,430	42,400
and HD undercarriage without counterweight	kg	40,750	41,450	42,400
Weight with backhoe equipment and LC-V undercarriage without counterweight	kg	43,450	44,150	45,250

#### **Machine without stick**

		HD	LC-V
T1	mm	3,400	3,550
U1	mm	9,950	9,900
V1	mm	11,450	11,450

Ca	ab elevation		800 mm
L	Length	mm	1,890
Н	Height	mm	930
	Width	mm	1,370
	Weight	ka	600

#### Counterweight

			Std	heavy
L	Length	mm	770	770
н	Height	mm	1,550	1,550
	Width	mm	3,360	3,360
	Weight	kg	11,000	14,500

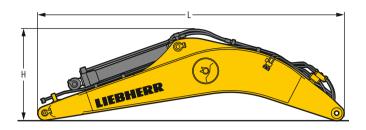
#### Upper protection screen

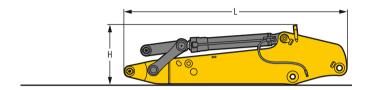
L	Length	mm	1,960
Н	Height	mm	190
	Width	mm	1,110
	Weight	kg	75

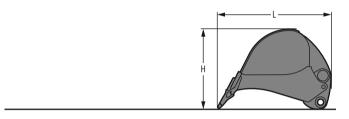
#### Hoist cylinders (two)

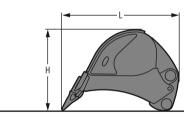
L	Length	mm	2,650
Н	Height	mm	490
	Width	mm	360
	Weight	kg	2 x 750

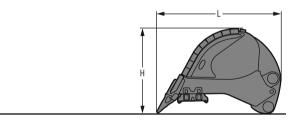












#### Mono boom with stick cylinder

Boo	om length	<b>m</b> 7.0	00
L	Length	<b>mm</b> 7,3	50
Н	Height	mm 2,2	00
	Width	<b>mm</b> 1,4	50
	Weight	kg 7,2	00

### Stick with bucket cylinder

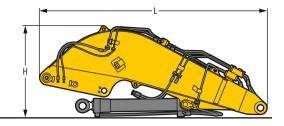
Chick longth		2/0	7.00
Stick length	m	2.60	3.00
L Length	mm	3,950	4,250
H Height	mm	1,250	1,250
Width	mm	950	950
Weight	kg	3,500	3,650

Ba	ickhoe buckets							Std
Cu	tting width	mm	1,950	2,150	1,950	2,150	2,250	2,450
	Capacity	m <sup>3</sup>	3.00	3.50	4.00	4.50	5.00	5.50
L	Length	mm	2,300	2,300	2,500	2,500	2,500	2,500
Н	Height	mm	1,550	1,550	1,800	1,800	1,800	1,800
	Width	mm	2,000	2,200	2,000	2,200	2,300	2,500
	Weight	kg	3,100	3,350	3,600	3,800	3,950	4,200

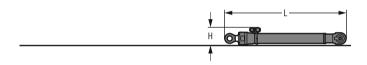
Backhoe buckets						HD
Cutting width	mm	2,000	2,200	2,000	2,200	2,300
Capacity	m <sup>3</sup>	3.00	3.50	4.00	4.50	5.00
L Length	mm	2,400	2,400	2,650	2,650	2,650
H Height	mm	1,600	1,600	1,800	1,800	1,800
Width	mm	2,050	2,250	2,050	2,250	2,350
Weight	kg	3,900	4,300	4,500	4,850	5,050

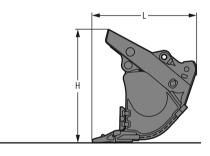
Ba	ckhoe buckets						HDV
Cu	tting width	mm	2,000	2,200	2,000	2,200	2,300
	Capacity	<b>m</b> <sup>3</sup>	3.00	3.50	4.00	4.50	5.00
L	Length	mm	2,400	2,400	2,650	2,650	2,650
Н	Height	mm	1,600	1,600	1,800	1,800	1,800
	Width	mm	2,050	2,250	2,050	2,250	2,350
	Weight	kg	4,350	4,750	5,000	5,350	5,600

# **Dimensions and weights**









#### Shovel boom

L	Length	mm	4,750
Н	Height	mm	1,950
	Width	mm	1,900
	Weight without crowd cylinder	kg	5,050
	Weight crowd cylinder	kg	650

#### **Shovel stick**

L	Length	mm	3,250
Н	Height	mm	1,100
	Width	mm	1,500
	Weight	kg	2,500

#### Shovel bucket cylinders (two)

L	Length	mm	2,550
Н	Height	mm	350
	Width	mm	500
	Weight	kg	2 x 400

#### **Front shovels**

Cutting width mm		2,350	2,600	2,600	2,600	
	Capacity	m <sup>3</sup>	3.50	4.00	4.50	5.00
L	Length	mm	2,200	2,200	2,200	2,300
Н	Height	mm	2,400	2,400	2,400	2,500
	Width	mm	2,400	2,650	2,650	2,650
	Weight					
	Level I	kg	-	6,500	6,700	6,800
	Level II	kg	6,600	7,000	7,200	7,500
	Level III	kg	7,350	7,900	7,800	-
		-				

# **Serial equipment**

#### Undercarriage

Lashing eyes Sprocket with dirt ejector Track and carrier rollers, sealed and lifetime-lubricated Travel motor housing protection

#### 🕮 Uppercarriage

Access platforms without protruding parts Anti-skid surfaces Automatic swing brake lock Centralised lubrication system (automatic) Engine hood with gas spring opening Extended tool set including tool box Handrails Lockable fuel tank cap with padlock Lockable service doors Lockable storage box Main switch, accessible from ground level Pre-heating system for fuel Protection grid on radiator fan Sound insulation Swing-out radiators Windshield washer fluid tank

### Hydraulic system

Dedicated swing circuit Filter with integrated fine filters Hydraulic pressure measuring ports Hydraulic tank shut-off valve Magnetic rod Pressure accumulator for controlled lowering of equipment with engine turned off

### 🗒 Engine

Air filter with automatic dust ejector Automatic engine idling / speed increase, controlled via joystick sensors Common-Rail injection system Exhaust gas after-treatment system – EGR Fixed geometry turbocharger Fuel fine filter Fuel pre-filter and water separator Fuel priming pump Intercooler Power Pack EU Stage IIIA (for select markets) Stepless adjustable engine speed



9" multifunction colour touchscreen Air conditioning, automatic, tri-zone, controlled via display Armrests adjustable in length, height and inclination Bottle holder Cab door sliding windows Cigarette lighter Coat hook Electric socket in cabin (12V) Electric socket in cabin (24V) Emergency hammer Engine oil level on touchscreen Footrest Fuel consumption on touchscreen Fuel level on touchscreen Impact resistant roof window Impact resistant two-piece windscreen Interior lighting Laminated right hand side window LiDAT Plus (Liebherr data transfer system)\* Mobile phone storage net Modetronic Movement priority between swing and boom, adjustable via touchscreen Rain hood over front window opening Rearview mirror Rear view monitoring camera Rear view monitoring camera distance gauge Rear window emergency exit Roll-down sun blinds for windscreen and roof window Rubber floor mat, fixed on floor and removable Storage box Storage nets Storage spaces Tiltable console left Tinted windows Visco-elastic damping Windscreen wiper and washer Work mode selector



Anti-drift system boom cylinders
Anti-drift system stick cylinder
Boom cylinders regeneration
Pipe fracture safety valve for stick cylinder
Pipe fracture safety valves for boom cylinders
Pivot points made of cast steel
SAE split flanges on high pressure lines
Stick bottom protection
Stick cylinder regeneration

# Equipment standard / option

#### Undercarriage

•	
Chain guide 3 pieces	•
Chain guide 4 pieces	+
Chain guide full length	+
Reinforced cover and base plate for undercarriage centre section	+
Reinforced cover plate for centre section (LC-V undercarriage)	+
Screws protection for sideframe (LC-V undercarriage)	+
Steps	•
Track pads double grouser 500 mm, chamfered	+
Track pads double grouser 600 mm, chamfered	•
Track pads double grouser 750 mm, chamfered	+
Travel drive gearbox protection	+
Undercarriage HD	+
Undercarriage LC-V	+
Undercarriage protection plate for drop-ball application	+

#### Dppercarriage

Air pre-filter with cyclonical dust trap	+
Boxing ring	+
Catwalks left and right	•
Catwalk wide with railing	+
Counterweight heavy 14.5 t	+
Counterweight standard 11.0t	•
Filter for hydraulic hammer return flow	+
Fixed cab riser 800 mm	+
Front right rearview mirror	•
Headlight on uppercarriage, lateral right, LED+, 1 piece	+1)
Headlights on uppercarriage, front, LED, 2 pieces, protections included	•1)
Headlights on uppercarriage, front, LED+, 2 pieces, protections included	+1)
Headlights on uppercarriage, rear, LED+, 2 pieces	+1)
Liebherr Power Efficiency – Engine Control	•
Lighting for tank area	+1)
Lighting for uppercarriage access	+1)
Radiator fine mesh protection grid	+
Reversible fan drive	+
Skyview 360°	+
Special painting	+
Swing ring and lubrication hoses protection	+
Tank refilling pump fuel	+
Wiggins coupling for fuel	+

### Hydraulic system

Bypass filter for hydraulic oil	+
Liebherr hydraulic oil	٠
Liebherr hydraulic oil, adapted for extreme climate conditions	+
Liebherr hydraulic oil, biodegradable	+

#### 🗒 Engine

Engine shut-down with overrun Lighting for engine compartment

### 🛛 Cab

2" seat belt with retractor	•
Acoustic travel alarm deactivatable	+
Auxilary heater programmable	+
Bottom windscreen wiper	+
Coming / Leaving Home	+1)
Cool box (12V)	+
Dark tinted windows	+
Electrically adjustable and heated outside rear-view mirrors	+
Emergency stop in cab	+
FGPS front guard tiltable	+
Fire extinguisher	+
FOPS top guard	+
Handrests elevated for joysticks	+
Headlights on cab, front, LED, 2 pieces	•1)
Headlights on cab, front, LED+, 2 pieces	+1)
Headlights on cab roof, front, LED+, 2 pieces	+1)
High pressure circuit switchable on pedals or mini-joystick	+
High pressure circuit with Tool Control (20 attachment adjustments on display)	+
Lighting for cabin access	+1)
Luminosity control (LED+ headlights)	+1)
Medium pressure circuit	+
Operator seat Comfort	•
Operator seat Premium	+
Overload warning system	+
Radio Comfort	+
Radio pre-installation	•
Right hand side view monitoring camera	+
Roof sun shield	+
Roof window wiper	+
Rotating beacon on cabin, LED, 1 piece	+
Shortkey buttons on joystick configurable	•
Sun visor	+

#### Equipment

Boom bottom protection	+
Boom cylinders rod protection	+
Bucket cylinder rod protection	+
Bucket Fill Assist	+
Floating boom	+
Headlights on boom, LED, 2 pieces, protections included	•1)
Headlights on boom, LED+, 2 pieces, protections included	+1)
Mono boom 7.00 m	+
Preparation for ripper tooth	+
Quick coupler SWA 92 hydraulic	+
Shovel boom 4.50 m	+
Shovel stick 2.90m	+
Special painting	+
Stick 2.60 m	+
Stick 3.00 m	+

#### $\bullet$ = Standard, + = Option

<sup>1)</sup> Equipment not individually available, but only as predefined packages Non-exhaustive list, please contact us for further information.

Options and / or special equipment, supplied by vendors other than Liebherr, are only to be installed with the knowledge and approval of Liebherr in order to retain warranty.

+ +1)

#### Liebherr-France SAS

2 avenue Joseph Rey, B.P. 90287 • 68005 Colmar Cedex, France • Phone +33 389 2130 30 info.lfr@liebherr.com • www.liebherr.com • www.facebook.com/LiebherrConstruction